

dBi HART INTELLIGENT TRANSDUCERS

Self-contained transducers with HART protocol.

Setting new standards in communications and provide convenience for reliable plant and field-based level measurement systems.

The dBi HART series of transducers are low power devices featuring Pulsar Measurement's world-leading DATEM echo processing power for robust and reliable measurement from 125 mm to 15 m (5 in to 49 ft) depending on the unit chosen. Integration with plant systems and other equipment is straightforward. The dBi HART series support GSD, EDDL, and FDT/DTM making it easy to configure and calibrate the devices using standard PLC/HMI industry protocols.

Pulsar Measurement's own software or on-site multi-drop set up provides options to program the transducers using either a standard interface or using Pulsar Measurement's programming parameters.

Formats to suit your application

The dBi HART series are available in a range of different formats designed to be able to suit the needs of your application. For example, flanged, PTFE coated for corrosive applications, fitted with foam face for use in solids applications or submergence shield, and with threaded noses for easy installation.

For solid applications, the dBi HART transducers are compatible with Pulsar Measurement's aiming kit for the best possible results and to measure right down to the draw-off point of a bin or silo.



THE RIGHT SENSOR FOR

- Event Duration Management
- Combined Sewer Overflows
- Remote Level Monitoring
- Tank Level Monitoring
- Volume
 Measurement

Tank Shapes and Volume Measurement

The dBi HART transducers provide on-board conversion for volume with a number of pre-set tank shapes, plus the ability to curve-fit to non-standard tank shapes. The output from the unit can be configured to represent distance, level, space, or volume.

Functional Qualities

dBi Transducers with HART are loop powered (3.8 - 22 mA), IP68 for outdoor applications, temperature compensated for increased accuracy, and make use of the HART Version 7 protocol, with individually addressable transducers.

Alternatively, they can be programmed as stand-alone devices using a hand-held calibrator or PC to operate as low-power measuring devices, using HART as the mechanism for data collection.

The first boot is approximately 8 seconds, if a typical 15-minute boot interval is used, this becomes approximately 3.5 seconds. The dBi transducers with HART will convert level to volume, with a library of typical tank shapes or a 16-point curve fit.



dBi3 HART Threaded Nose and PVDF Face

Programming

If you require set-up only: Pulsar Measurement's HART PC Lite free software is bundled with the dBi HART transducer or is available for download via the website, and provides everything required for efficient set-up.

For complete control over set-up, installation, echo profile viewing, cloning, and troubleshooting purchase Pulsar Measurement's PC Suite, which includes HART PC along with other major Pulsar software packages. PC Suite is available as a free download for evaluation. Purchase a Pulsar Measurement 'Dongle' to authorize continued usage after the evaluation period.



HART Communication Protocol

Echo Processing

The dBi HART Transducer series feature Pulsar Measurement's world-leading echo processing software, Digital Adaptive Tracking of Echo Movement (DATEM), allows the system to zero in on the echo from the true target and follow it as it moves up and down the vessel, ignoring the stationary echoes from other elements in the measurement path. Stanchions, chains, and ladders, which cause many ultrasonic systems to fail, are no barrier to Pulsar Measurement equipment, allowing the dBi HART transducers to give reliable and accurate measurement in applications where other manufacturers' equipment would not work.



dBi HART on a CSO Application



3 dBi HART transducers Monitoring Sluice



Technical Specifications

PHYSICAL: TRANSDUCER SPECIFIC:

	dBi3	dBi6	dBi10	dBi15
Sensor Body Dimensions:	77 mm D x 134 mm H (3 in x 5 in)	86 mm D x 121 mm H (3.39 in x 4.76 in)	86 mm D x 121 mm H (3.39 in x 4.76 in)	86 mm D x 121 mm H (3.39 in x 4.76 in)
Weight:	1 kg (2.2 lb)	1.2 kg (2.7 lb)	1.3 kg (2.9 lb)	1.4 kg (3.1 lb)
Measurement Range:	0.125 m to 3 m (0.41 ft to 10 ft)	0.3 m to 6 m (0.98 ft to 20 ft)	0.3 m to 10.1 m (0.98 ft to 33 ft)	0.5 m to 15 m (1.64 ft to 50 ft)
Frequency:	125kHz	75kHz	50kHz	41kHz
Beam Angle:	<10°	<10°	<10°	<8°
Accuracy	2 mm (0.08 in)	4 mm (0.16 in)	3 mm (0.12 in) up to 6 m (20 ft) range 6 mm (0.24 in) over 6 m (20 ft) range	5 mm (0.2 in) up to 10 m (33 ft) 10 mm (0.39 in) over 10 m (33 ft) range
Resolution:	1 mm (0.04 in)	2 mm (0.08 in)	3 mm (0.12 in)	5 mm (0.2 in)

PHYSICAL: ALL TRANSDUCERS

Sensor Body Material: Valox 357 PBT

Standard: 5 m, 10 m, 20 m, or 30 m (16.4 ft, 32.8 ft, 65.6 ft, or 98.4 ft) **Cable Lengths:** Optional up to 150 m (492 ft) maximum (increments of 10 m (32.8 ft) only)

Mounting Connection: BSP or 1" NPT

ENVIRONMENTAL

Enclosure Protection: IP68 / NEMA 6P

Max. And Min. -40 °C to +80 °C (-40 °F to +176 °F), options for front thread and flange mounting Temperature (Electonics):

APPROVALS

CE Approval: Listed in the Certificate of Conformity within the manual

Standard: Zones 1 & 2 to Ex II 2 G Ex mb IIC T4 Gb. Ex II 2 D Ex mb IIIC T130 °C Db. Tamb= -40 °C to +80 °C **ATEX Approval:** Optional: Zone 0 to Ex II 1 G Ex ia IIC T4 Ga, Ex II 1 D Ex ia IIIC T130 °C Da, Tamb= -40 °C to +80 °C

PERFORMANCE

10-28 V DC Input voltage range:

Output: 4-20mA output, resolution 1µa

Current Consumption: 3.8-22mA

From power-up to stable reading: **Boot Time:**

Cold boot = 9 seconds,


Warm boot (within 12 hours from last start-up) = 4 seconds

Communcations Protocol: HART 7

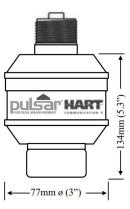
INFO@PULSARMEASUREMENT.COM PULSARMEASUREMENT.COM

TRANSDUCER OPTIONS


	dBi3	dBi6	dBi10	dBi15
PVDF:		\checkmark	\checkmark	
Front Threaded / PVDF:	\checkmark	\checkmark	\checkmark	
Submergence Shield:	\checkmark	\checkmark	\checkmark	\checkmark
Flanged DIN / ANSI:		\checkmark	\checkmark	\checkmark
Foam Face:			\checkmark	\checkmark
Sanitary Flange	\checkmark	\checkmark	\checkmark	
Intrinsically Safe of All the Above:	\checkmark	\checkmark	\checkmark	\checkmark



dBi3 & dBi6 Front Thread



dBi3 Rear Thread



dBi10 Front Thread



dBi6 & dBi10 Rear Thread



dBi15 Rear Thread



INFO@PULSARMEASUREMENT.COM

Pulsar Measurement is a trading name of Pulsar Process Measurement, Ltd.

Copyright © 2020 Pulsar Measurement Registered Address: 1 Chamberlain Square CS, Birmingham B3 3AX Registered No.: 3345604 England & Wales

Delivering the Measure of Possibility

United States

11451 Belcher Road South Largo, FL 33773

888-473-9546

Canada

16456 Sixsmith Drive Long Sault, Ont. KOC 1P0 855-300-9151 **United Kingdom**

Cardinal Building, Enigma Commercial Centre Sandy's Road, Malvern WR14 1JJ

+44 (0) 1684 891371